

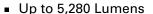
- Accessories: Emergency Driver, Motion Sensor, Surface or Flange Mount Kit

We designed our new low-profile, DLC qualified Back-Lit Flat Panels with color and wattage selectable options, so matching existing lighting is easier than ever. Light is distributed evenly from edge to edge for consistent coverage.

Available in 1'x4', 2'x2', and 2'x4' configurations.

DAMP COURS FC THE BOY ROHS

Optional Emergency Driver





■ Dimmable: 0-10V





# Retrofit 49







## Wattage and CCT Selectable

Replace the fluorescent lamps and other luminaire components with an LED retrofit kit.

- 3CCT 3500K, 4000K, 5000K
- 16/20/25W (2'x2') 18/22/27W (2'x4')
- Up to 3,900 Lumens
- Dimmable: 0-10V
- Mounting can fit 1" or 9/16" T-bar grids

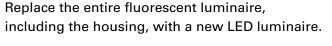












- **3CCT 3500K, 4000K, 5000K**
- 20/30/36W (2'x2') 30/40/45W (2'x4')
- Up to 5,850 Lumens
- Dimmable: 0-10V
- Accessories: Emergency Driver, Motion Sensor, Flange Mount Kit













# LINEAR FIXTURES

### **COMMERCIAL STRIP RETROFIT STRIP**





Available in 2, 4 or 8 ft. options

- **3CCT 3500K, 4000K, 5000K**
- 22 to 68W
- Up to 8,840 Lumens
- Dimmable: 0-10V
- 12V Output
- Accessories: Motion Sensor, **Emergency Driver**





#### **COMMERCIAL WRAP**

- 3CCT 3500K, 4000K, 5000K
- 22/28/34/44W
- Up to 5,720 Lumens
- Dimmable: 0-10V
- 12V Output
- Accessories: Emergency Driver, **Motion Sensor**



#### naturaLED®

Linear fixtures are the lighting needs. Our linear fixtures come in a variety of sizes, shapes and wattage, delivering up to 8,840 lumens with excellent and consistent color. These versatile fixtures are simple to install in parking garages,



#### RETROFIT STRIP

Available in 4 or 8 ft. options

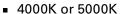
- 4000K or 5000K
- 25 or 55W
- Up to 8,466 Lumens
- Dimmable: 1-10V
- Accessories: Emergency Driver, **Motion Sensor**



- 27W
- Dimmable: 0-10V
- Accessories: Emergency Driver, **Motion Sensor**

#### **UTILITY WRAP**





- Up to 3,510 Lumens

# EMERGENCY EXIT SIGN



**EMERGENCY EXIT** SIGN



**EMERGENCY EXIT SIGN /** LIGHT COMBO



**EMERGENCY** LIGHT



Round or square options

#### CANLESS SLIM DISK LIGHT

- Energy Star
- JA8
- 5CCT 2700K, 3000K, 3500K, 4000K, 5000K
- 4"(10W) or 6"(12W)
- Up to 900 Lumens
- Wet Location Rated







- Energy Star Qualified
- JA8
- 5CCT 2700K, 3000K, 3500K, 4000K, 5000K
- 4"(10W) or 6"(14W)
- Up to 1,100 Lumens
- Wet Location Rated





## **COMMERCIAL RECESSED LIGHT**

- Energy Star Qualified
- 3CCT 3000K, 4000K, 5000K

Our downlights come in a variety of sizes, shapes and wattage, and deliver up to 2,700

lumens with a CRI90 rating which

produces excellent and consistent

color.

- 6"(9/12/15W), 8"(16/21/27W), 10"(18/23/30W)
- Up to 2,700 Lumens
- Dimmable: 0-10V
- Wet Location Rated
- Accessories: Pre-Mounting Plates, T-Bar, Micro Inverter for Emergency Backup





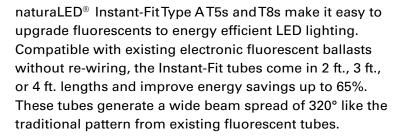


Available in 6", 8" or 10" options

# REPLACEMENT



### **INSTANT FIT TYPE ATUBES**



- Up to 3,500 Lumens
- 10-28W, 4000K/5000K
- Instant fit (compatible with fluorescent ballast\*)
- Instant on, flicker free
- Quick and easy LED upgrade
- Contains no mercury or lead
- Base: 2, 3, 4 ft Mini/Medium Bi-Pin

#### **INTEGRATED** TYPE BTUBES

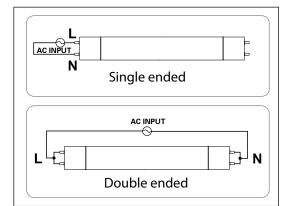
\*Contact us for compatibility list.

naturaLED® LED Integrated T5/T8 ULType BTubes work directly with 120-277 line voltage, so it is required to remove the existing fluorescent ballast. This DLC qualified tube is available in 9-40 watts that can replace 2 ft., 3 ft., 4 ft. or 8 ft. tubes. These tubes generate a wide beam spread of 320° like the traditional pattern from existing fluorescent tubes.

- Up to 5,500 Lumens
- 9 40W, 4000K/5000K
- Line Voltage 120-277V Instant On, Noise-free







#### **T8** UNIVERSAL





- Compatible with shunted and non-shunted sockets
- Eliminates installation labor costs for additional wiring



- Shunted sockets receive voltage through a single set of wires and spread it to two
- Non-shunted sockets send voltage to each of the contacts, through two wiring tracks.

Standard Type B Direct Wire tubes use single ended non-shunted socket, but naturaLED® Universal tubes are compatible with shunted and non-shunted, single and double ended as well.

## ADDITIONAL PRODUCTS

#### **OUTDOOR** LED FIXTURES













#### **INDOOR** LED FIXTURES







Linear High Bays

VaporTights

#### LED **LAMPS**













Filament HID

# naturaled°







#### California, USA

2000 S. Grove Ave, Bldg B, Ontario, CA 91761 855-758-7009 | 909-930-6868

#### Texas, USA

1940 Diplomat Drive, Farmers Branch, TX 75234

#### North Carolina, USA

2511 Reliance Ave, Apex, NC 27539

#### Canada

Unit 206 – 9710 187th Street Surrey, BC V4N 3N6